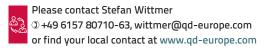
AisaOWL compact hyperspectral imager for LWIR



Quantum Design GmbH

Breitwieserweg 9

D-64319 Pfungstadt




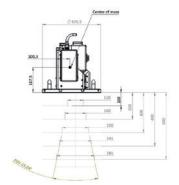
AisaOWL compact hyperspectral imager for LWIR

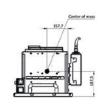
Camera specifications			
Spectrograph	High efficiency push-broom imaging spectrograph		
Spectral range	7.7 - 12.3 μm		
Spectral resolution	100 nm **		
F/#	F/2.0		
Calibration	Sensor provided with spectral, radiometric and geometric calibratio		
Spatial resolution	384 pixels		
Frame rate	Up to 100 Hz		
Integration time	Adjustable, within frame time		
FOV	24° or 32.3°		
IFOV	0.063° or 0.084°		
Swath width	0.425 or 0.58 x altitude		
Ground resolution at 1 000 m altitude	1.1 or 1.5 m		
Electro mechanical shutter	Yes, Dual blackbody calibrator		
Optics temperature stabilization	Yes		
Detector	Stirling cooled MCT		
Number of spectral bands	96		
Spectral sampling / band	48 nm		
Output	14-bit LVDS		
	At 8 μm	At 10 μm	At 12 μm
SNR (target 300K)*	360	500	200
NESR (mW/m2srμm)*	25	20	40
Operating modes	Hyperspectral and multispectral The operator can create application specific band configurations, and quickly change from one mode or configuration to others in flight operation.		
Power consumption	Sensor < 200 W		
Mechanical characteristics	Calib	orator < 50 W (typ.) < 4	400 W (max)
Size	Sens	or	Calibrator
JILC	255 x 285 x 223 mm		365 x 194 x 110 mr
Weight	Sensor		Calibrator
	ca. 13.1 kg		4.5 kg
Environmental characteristics			
Storage temperature	- 20 +50 °C		
	+ 5 +40 °C, non-condensing		

^{*} x 2 software binning

^{**} Diffraction limited







BENEFITS OF AISAOWL

- Compact sensor
- Onboard calibrator
- No special maintenance requirements
- High sensitivity
- Excellent spectral and spatial imaging performance
- Covers full LWIR from 7.7 to 12.3 μm with 96 spectral bands

isaOWL is designed to provide the remote sensing market with the first LWIR hyperspectral imager which is compact for installation in the smallest aircraft, even in UAVs, and can be operated and maintained without special technical expertise.

AisaOWL's performance meets the most demanding remote sensing applications in the thermal spectral region from 7.7 to 12.3 µm. The AisaOWL pushbroom type sensor integrates SPECIM's proprietary temperature stabilized imaging spectrograph with the highest sensitivity cooled MCT camera. This stateof-the-art technology together with the sensor's integrated calibration solution provide high and stable performance during flight lines. The only moving part of AisaOWL is the shutter, used for dark image calibration between data collection sessions. Since the image data is captured without any moving parts, there is no distortion caused by mechanical inaccuracies of the sensor itself.

Like all SPECIM's hyperspectral imaging sensors, AisaOWL is an off-the-shelf product. It makes AisaOWL a cost-efficient deployment not only for defense users, but also for commercial remote sensing companies and academic clients.

Disclaimer: specifications are subject to change without prior notice. Any errors or omissions are unintentional. AOW-D-1-17



